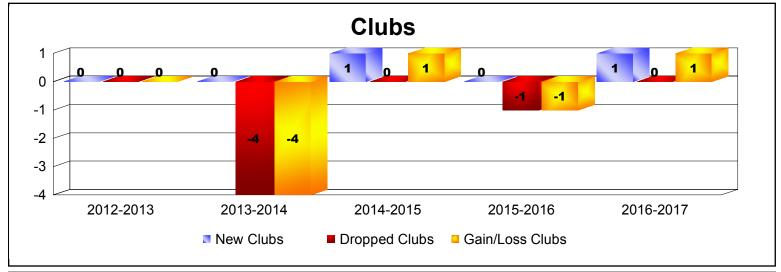
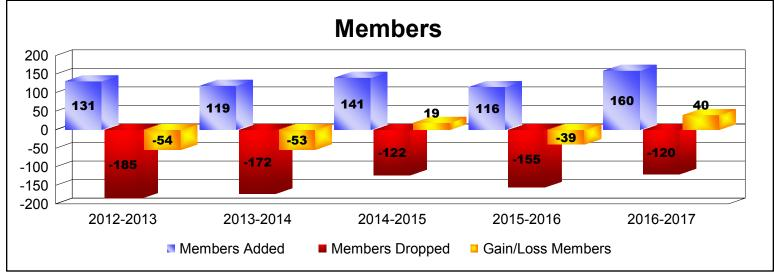
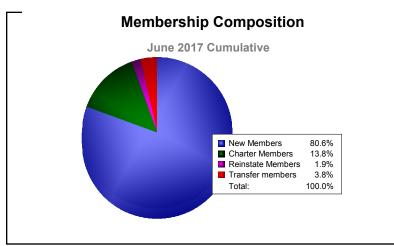
District U 2

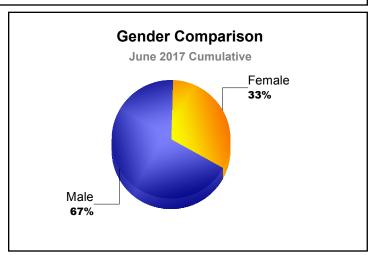
As of June 2017 Cumulative

Year	New Clubs	Dropped Clubs	Gain/ Loss Clubs	New Members	Charter Members	Reinstate Members	Transfer Members	Total Member Added	Total Members Dropped	Gain/ Loss Members
2012-2013	0	0	0	107	2	5	17	131	-185	-54
2013-2014	0	-4	-4	104	1	4	10	119	-172	-53
2014-2015	1	0	1	113	22	2	4	141	-122	19
2015-2016	0	-1	-1	106	3	3	4	116	-155	-39
2016-2017	1	0	1	129	22	3	6	160	-120	40
Average	0	-1	-1	112	10	3	8	133	-151	-17









MBR0065 Page 1 of 1 7/21/2017 12:48:57PM